

Magellan MOR Backwall Graphic Dims - 20ft Version

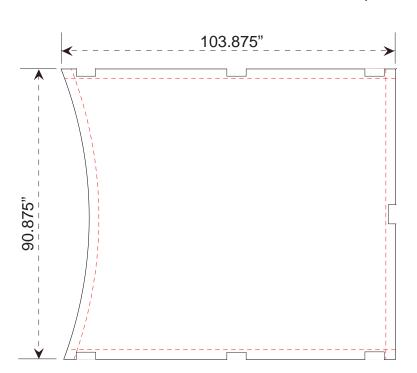
Product Name: MOR

Process: Colossus 8-Color

Material: Poly Knit 9

Effective Date: 12/03/2009

Left Graphic



Finished Size: 103.875"w x 90.875"h Live Area: 102.41"w x 89.418"h Add approx 3/4" bleed around perimeter

Sew 1/2" hook Velcro into front perimeter

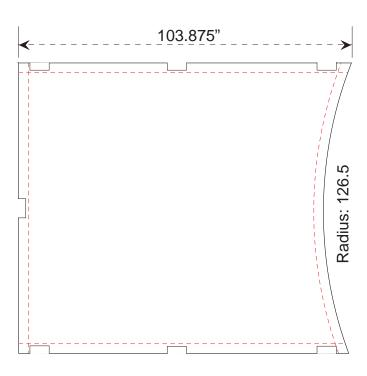
Banner Section Graphic



Finished Size: 26"w x 90.875"h Live Area: 25"w x 89.418"h Add 3/4" bleed to top and bottom of graphic Add 1/2" bleed to left and right side of graphic

Sew 1/2" hook Velcro into front perimeter.

Right Graphic



Finished Size: 103.875"w x 90.875"h Live Area: 102.41"w x 89.418"h

Add approx 3/4" bleed around perimeter

Sew 1/2" hook Velcro into front perimeter

NOTE: Graphic files must be @ 150 dpi Finished Size. DO NOT send Flattened Files. Production can not manipulate the content, proportion or color of these files.

NOTE: These dimensions are for graphic layout purposes. Graphic needs to be cut and test fitted to Magellan MOR frame.



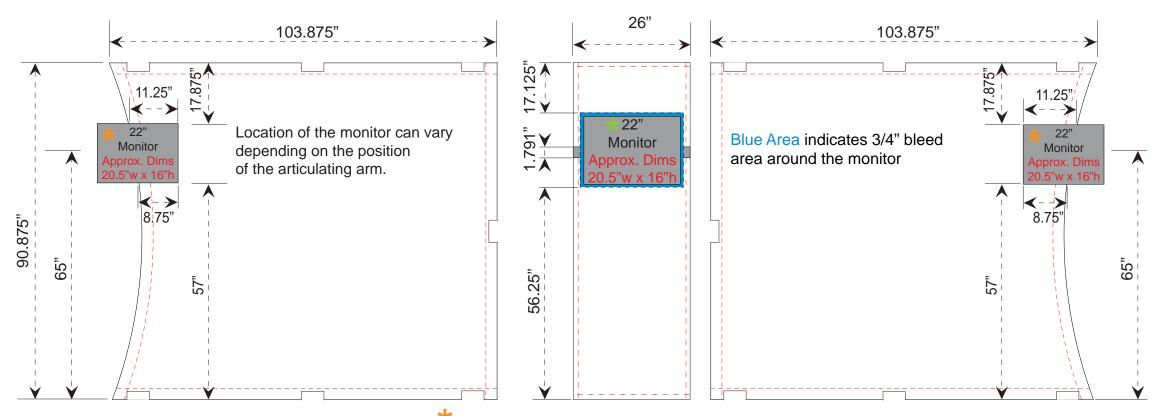
Magellan MOR Backwall Header Graphic Dims - 20ft Version

Product Name: MOR

Process: Colossus 8-Color

Material: Poly Knit 9

Effective Date: 12/03/2009



Note: Articulating Mount is required for Left and Right location.

Flat Mount can be used at center location.

When adding Monitor(s) to the MOR unit, portion(s) of the graphic may be covered. Please design graphic layout according to suggested locations.

See Header Graphic Dims for header locations.

NOTE: Graphic files must be @ 150 dpi Finished Size. DO NOT send Flattened Files. Production can not manipulate the content, proportion or color of these files.

NOTE: These dimensions are for graphic layout purposes. Graphic needs to be cut and test fitted to Magellan MOR frame.





Magellan MOR Backwall Header Graphic Dims - 10ft Version

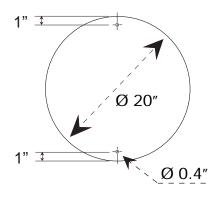
Product Name: MOR

Process: Direct Print

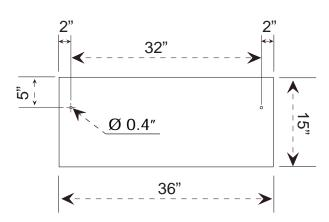
Material: 1/4" and 1/8" Sintra

Effective Date: 12/03/2009

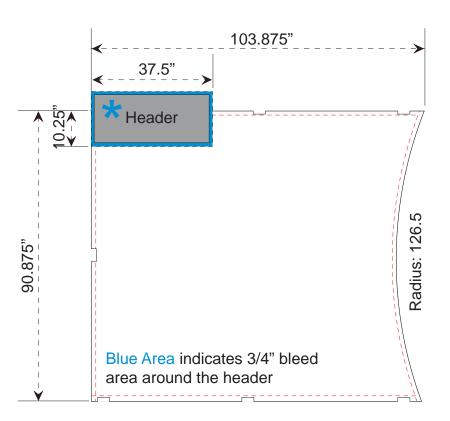
1/4" Circular Graphic For Workstation



1/8" Header Graphic



A small portion of your graphic(s) may be hidden by Magellan MOR accessories, such as Headers. Please use these diagrams to position your graphics correctly.



Note: When using a Header with the MOR unit a portion of the graphic will be covered. Please design graphic layout according to suggested location.



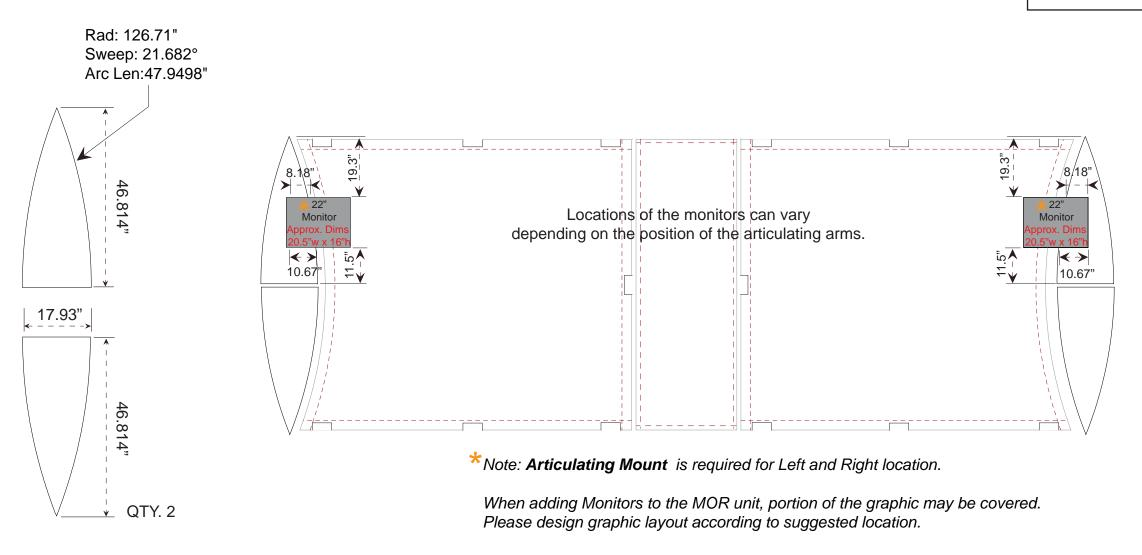
Magellan MOR Backwall Header Graphic Dims - 20ft Version

Product Name: MOR

Process: Direct Print

Material: 1/4" Sintra

Effective Date: 12/03/2009



NOTE: Graphic files must be @ 150 dpi Finished Size. DO NOT send Flattened Files. Production can not manipulate the content, proportion or color of these files.

NOTE: These dimensions are for graphic layout purposes. Graphic needs to be cut and test fitted to Magellan MOR frame.

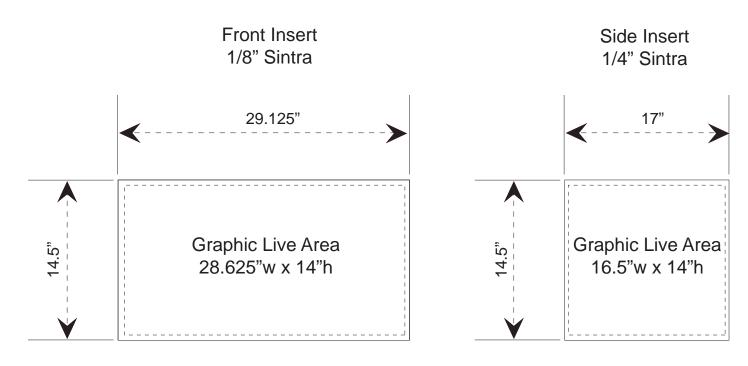


Magellan MOR Pedestal Insert Dims MOD - 1235 Product Name: MOR

Process: Direct Print

Material: 1/4" and 1/8" Sintra

Effective Date: 12/03/2009



Finished Size: 29.125"w x 14.5"h

Live Area: 28.625"w x 14"h

Add 1/4" bleed around perimeter

Finished Size: 17"w x 14.5"h Live Area: 16.5"w x 14"h

Add 1/4" bleed around perimeter